PSS 30 - Shaft 14 mm solid

- Positioning system with IP 65
- · Absolute measuring system, without battery

· Galvanically separated supply voltages between control and motor and bus

· Absolute encoder eliminates the need for reference runs during system setup and installation of replacements

· Easy address assignment directly on the device using integrated address switches (not for IO-Link)

 Manual disconnecting lever permits manual disconnection of the gearbox

· Regulation of the current torque prevents overloading and unnecessary run aborts

· Strong breakaway torque enables safe start-up even after an extended standstill

· Intelligent running behaviour. Recognises the difference between obstacles and dirt

· Spindle offset run: Excludes inconsistencies due to lash in the spindle

· Condition monitoring of supply voltage, drag error (permits optimum adjustment of current position), power consumption and torque

· Partial safety function for STO (Safe Torque Off)

Dimensions in mm.

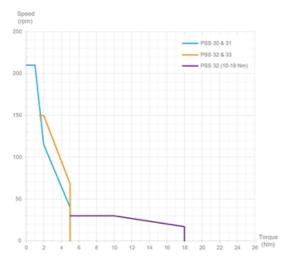
Contact us for CAD-files.

Type: Horizontal Nominal Torque (Nm): 1; 2; 5 Nominal Speed (rpm): 40; 100; 210 Nominal Voltage (V DC): 24 (± 10 %) Nominal Current (A): 2.4 Output Shaft (mm): 14 Output Shaft Type: Solid BUS Communication: Can Open (CA); Profi Bus (DP); Device Net (DN); Modbus (MB); IO-Link (IO); ProfiNet (PN); Sercos (SE); EtherCat (EC); Ethernet IP (EI); PowerLink (PL) Electrical connection: "Standard; with jog keys; 1 connector Y-encoded or 1 connector Y-encoded with jog keys" Protection Class: IP65 Motor: EC-motor Supply Voltage: 24 V DC ± 10 % galvanically separated between control and motor and bus Measurement System: Absolute, optical-magnetic Accuracy: ± 0.9° Intermittence: 20% (basis time 600 s) Manual Adjustment: Standard Brake: Optional (holding brake) Material: Stainless steel housing. See pdf for details.



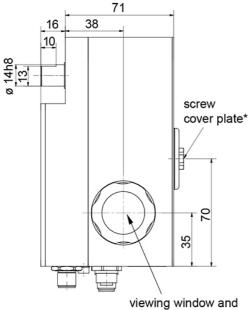
PSS 30 - Shaft 14 mm solid

Performance Curve - Direct Drives PSS

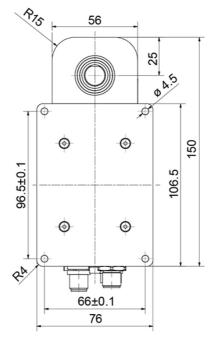


Rollco A/S • Skomagervej 13 E • 7100 Vejle • Danmark Tel. +45 75 52 26 66 • info@rollco.dk • CVR-nr. 26919010

General Data



viewing window and access to address switch and status display



* over a rotating manual adjustment shaft SW 6/8 depth hex

Designation	Nominal Torque (Nm)	Nominal Speed (rpm)	Nominal Current (A)	Self-holding Torque (Nm)	Positioning Range (rot.)
PSS 301-14V	1	210	2.4	0.5	250
PSS 302-14V	2	100	2.4	1	250
PSS 305-14V	5	40	2.4	2.5	250

Rollco A/S • Skomagervej 13 E • 7100 Vejle • Danmark Tel. +45 75 52 26 66 • info@rollco.dk • CVR-nr. 26919010